
BILLYOH



Log Cabin Motorbike Store

Technical Details

Contact us on:

Sales: 0800 169 6016

Product Support: 01636 822 883



In association with



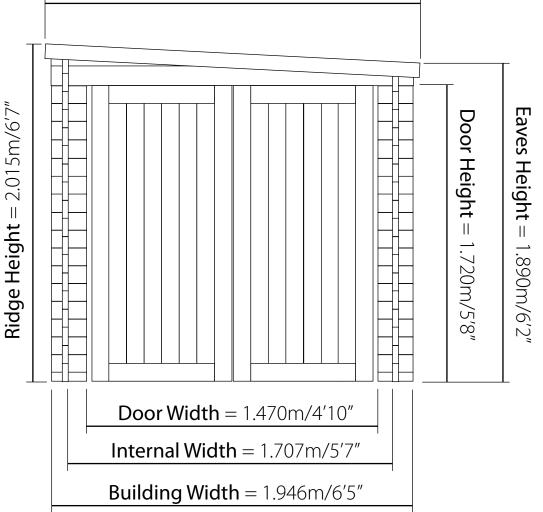
PROPRIETARY AND CONFIDENTIALITY

All the information contained within this document including all technical data, dimensions, shape/form and branding (inc. Trademarks, logos, etc.) Is the sole property of Kybotech Limited. The reproduction and/or disclosure to any third party of any information contained within this document is strictly prohibited. Breaches of the copyright will be dealt with on the highest level of severity with immediate legal proceedings.

© November 2012 - BillyOh.com

W7'x D9' Motorbike Store Front elevation

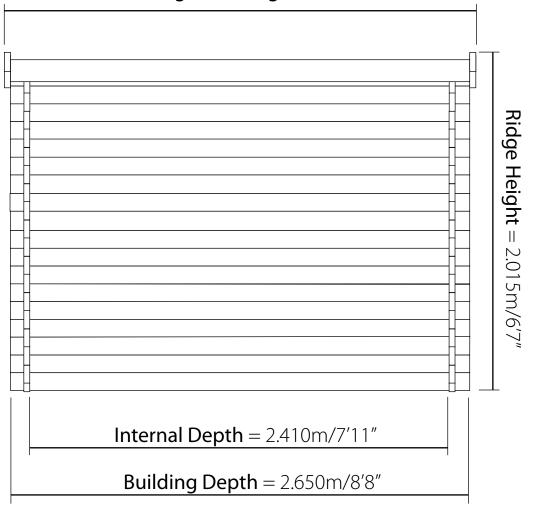
Overall Building Width Including Overhang = 2.028m/6'8"



Front of Building

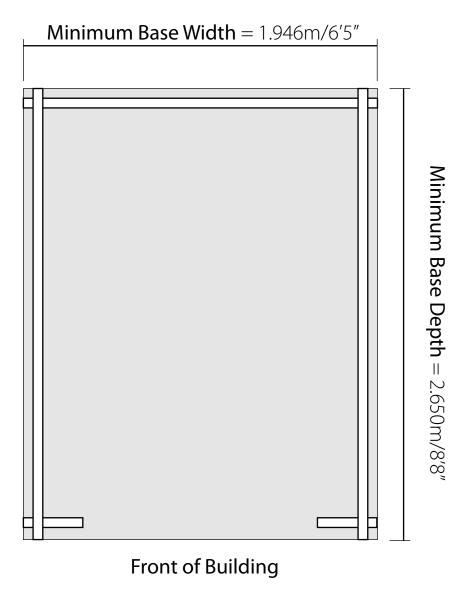
W7'x D9' Motorbike Store Side elevation

Overall Building Depth Including Overhang = 2.672m/8'9"

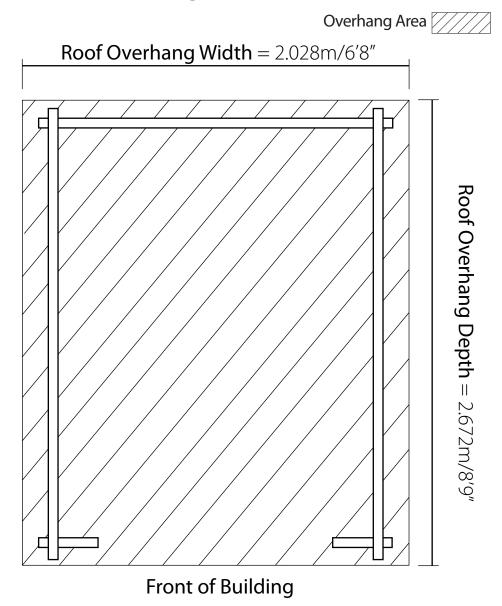


Side of Building

W7'x D9' Motorbike Store Top elevation Minimum Base Size



Top elevation **Roof Overhang** Area



Please note: your base must be perfectly level and drainage is required to allow water to run off the surface. There must also be at least 2m clearance on each side to allow annual treatment to be applied.